AAMCS-UDC-6G-18G-xxdB-Sf

6-18 GHz

6-10-20dB Directionnal coupler

FEATURES

- Broadband Unit
- Unidirectional Coupler
- Minimal RF Insertion Loss
- High Reliability
- N Female Connectors available



DESCRIPTION

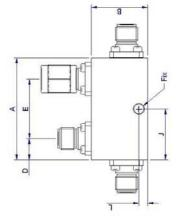
The Directional and Hybrid couplers offered by AA MCS are designed for both commercial and military applications on range DC-50GHz. Models are available in connectorized SMA, BNC, N, TNC (option) packages, depending on the frequency. All units are designed and manufactured to ensure statistical control of important parameters such as insertion loss and input/output return loss, with power up to more than 1 kWatt.

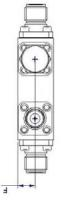
Electrical Specifications

Bandwidth		6-18 GHz		
Nominal coupling				
AAMCS-UDC-6G-18G-6dB-Sf	Max	6 ± 1 dB		
AAMCS-UDC-6G-18G -10dB-Sf	IVIAX	10 ± 1 dB		
AAMCS-UDC-6G-18G -20dB-Sf		20 ± 1 dB		
Coupling Flatness	Max	ax ± 0.50 dB		
Main Line Insertion Loss *				
AAMCS-UDC-6G-18G-6dB-Sf	Max	2.00 dB		
AAMCS-UDC-6G-18G -10dB-Sf	IVIAX	1.20 dB		
AAMCS-UDC-6G-18G -20dB-Sf		0.70 dB		
VSWR	Max	1.40:1		
Directivity	Min	15dB **		
Power CW	Min	30 W		
Connector		SMA f		
Operating Temperature	°C	-40 to +85°C		
Storage Temperature	°C	-55 to +125°C		
Waterproof ness		IP50		

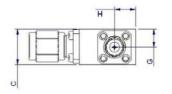
* including coupling loss

** AAMCS-UDC-6G-18G-20dB-Sf: directivity is 12dB min





Outline is subject to change without prior notice



А	В	С	D	Е	F
28.5	13.5	10	7.9	12.7	5.1
G	Н	J	L	Fix	
4.95	5	14.25	2.3	M2.7	

Size in mm



AA Sa 18, rue Nicolas Appert F-91898 ORSAY - FRANCE Tel : +33 (0)1 76 91 50 12 - Fax : +33 (0)1 76 91 50 31 - <u>www.aa-mcs.com</u>